

SERIES TRN/BER PLS with Aeration Kit

SUBMERSIBLE AERATORS

Submersible Self-aspirating Aerators

Tsurumi's submersible aerators are used at wastewater treatment facilities to aerate and agitate industrial wastewater, livestock wastewater and other water that needs treating. More specifically, they provide the primary aeration in reactor tanks and aeration tanks at the heart of the water treatment process, and aeration and agitation in flow regulating tanks. These aerators produce tiny bubbles in the wastewater by furiously mixing in air they draw from above the wastewater's surface, and discharge the aerated wastewater to the outside. The mixed flow of air and water contains a high amount of dissolved oxygen and makes aeration and agitation very efficient.

Tsurumi offers two kinds of aerators in three series. The TRN-series features Tsurumi's baseline submersible aerators that produce a high amount of dissolved oxygen and enable efficient aeration and agitation, while the BER-series and the PLS-series with aeration kit are submersible jet aerators that generate a powerful unidirectional flow. All three series are built to draw air themselves while submerged in wastewater, so they can aerate and agitate wastewater without requiring a blower, which greatly reduces both installation space and noise.

The TRN-series is built to draw air on its own by generating negative pressure behind a special semi-open impeller with the flow the impeller creates. The air drawn from above the wastewater's surface is furiously mixed in with the wastewater under the mechanical force of the impeller and guide vanes, to form tiny bubbles. The aerated flow is equally discharged in all directions and the synergistic effect of the airlift and convection that this mechanism causes produces a high amount of dissolved oxygen and enables efficient aeration and agitation.

The BER and PLS (with aeration kit) series combine a submersible pump and venturi-jet based diffuser. They draw in air from above the wastewater by generating negative pressure around the nozzle with the flow from the pump. The air is mixed into the wastewater by this jet injector mechanism and sprayed underwater by the diffuser, to aerate and agitate the wastewater at the same time. In the process, tiny bubbles form inside the diffuser and increase the amount of dissolved oxygen in the wastewater. The powerful unidirectional jet that results can efficiently agitate long narrow tanks, as well as wider areas when multiple units are used.

Despite their simple structures, Tsurumi submersible aerators are packed with original technologies that have been tested and proven over many years of R&D and market use, such as an anti-wicking cable, dual inside mechanical seals with silicon carbide faces and Oil Lifter. Moreover, they are designed and built for the degree of reliability and durability required for 24 hour-a-day continuous operation. Plus, when it is time for maintenance, it suffices to raise just the pump from the tank; the tank does not need to be drained as is the case of a plate/tube diffuser, so these aerators are economically beneficial in terms of running costs.



TRN: Submersible aerators that generate tiny bubbles to produce a high amount of dissolved oxygen and enable efficient aeration and agitation

BER: Submersible jet aerators optimized for pre-aeration and prevention of bacterial spoilage

PLS with

Aeration Kit: Lightweight, compact resin-made submersible jet aerators for shallow water application

Selection Table

		Submersible Aerators	Submersible	Jet Aerators
		TRN	BER	PLS with Aeration Kit
Air-inlet Bore	mm	32 - 150	25 - 50	25
Motor Output	kW	0.75 - 40	0.75 - 5.5	0.15 - 0.75
Pole		2•4	2•4	2
Impeller	m	Special Semi-open	Channel	Vortex
Max. Water Depth		3.5 - 6.0 (Capable of deeper water tank in combination with a blower)	3.5 - 6.0	1.2
No. of Outlets		6 • 8 (Multiple Directions)	(One Di	1 irection)
Guide Rail Fitting Syst	tem		•	
Features		 Built with a special semi-open impeller to draw in air on its own. Can aerate and agitate wastewater without requiring a blower. (Not capable of anaerobic agitation.) Discharges mixed flow of air and water radially in multiple directions and generates a powerful agitational force from the synergetic action of the airlift and convective flow. Obtains a high level of dissolved oxygen by furiously mixing air and water with the impeller and guide vanes to form tiny bubbles. Capable of deep-water aeration in combination with a general-purpose blower. Does not require a high-pressure blower. 	 Simple structure consisting of a submersible pump and venturi-jet based diffuser. Can aerate and agitate wastewater without requiring a blower. (Capable of anaerobic agitation.) Powerfully ejects a mixed flow of air and water in one direction. Obtains a high level of dissolved oxygen because tiny bubbles slowly rise as the air and water mix. The pump can be easily lowered and hoisted using guide rail fitting system, so maintenance and inspection can be performed without entering the sump. 	 Simple structure consisting of a submersible pump and aeration kit. Can aerate and agitate wastewater without requiring a blower. (Capable of anaerobic agitation.) Powerfully ejects a mixed flow or air and water in one direction. Made of special resin and stainless steel, thus tough agains corrosion. Lightweight and compact, thus easy to install and maintain. Uses fish-friendly liquid paraffin as lubricating oil, so it can be safely used for fish farms and water features. Can be used in water as shallow as 310 mm.
Applications		 Aeration, pre-aeration and mixing at wastewater treatment plant Oxygen supply at aquariums and fish farms (Requires lubricant change to liquid paraffin.) 	 Pre-aeration and mixing at wastewater treatment plant Oxygen supply at aquariums and fish farms (Requires lubricant change to liquid paraffin.) 	 Pre-aeration and mixing at septic tank/Johkasou Oxygen supply at water features and fish pond
Page No.		9 - 10	11.	- 12

Guide Rail Fitting System (BER-series only)

The guide rail fitting system connects the pump to and from the piping easily just by lowering and hoisting the pump, allowing easy maintenance and inspection without the need to enter the sump.

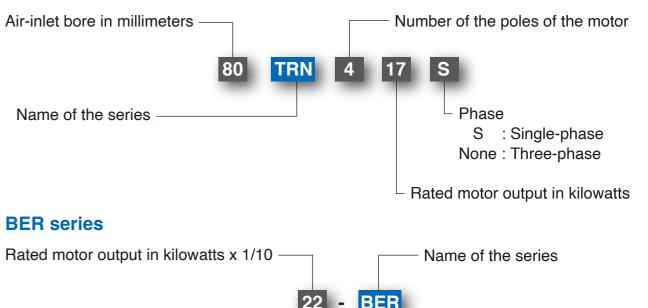
Accessories

- Silencer & Valve Set
- · Lifting Chain 5m (with Shackles)
- Guide Support
- Guide Hook
- Suction Casing
- Threaded Oval Flange
- Diffuser



Model Number Designation

TRN / PLS (with Aeration Kit) series







Mixed flow of air-water profile during operation

Submersible Aerators: TRN series



Agitation by convection

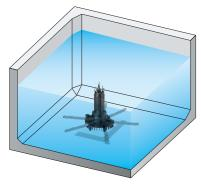
The rising bubbles enable efficient

aeration and agitation.

Start of operation

Mixed flow of air-water is discharged in multiple directions.





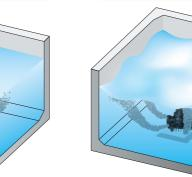


Rising by airlift

Tiny bubbles produce a high amount

of dissolved oxygen.

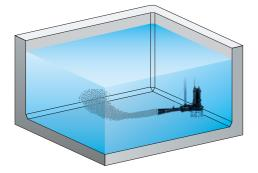




Submersible Jet Aerators: BER / PLS (with Aeration Kit) series

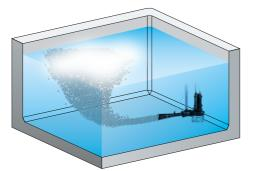
Rising by airlift

Mixed flow of air-water is jetted in one direction. Tiny bubbles produce a high amount of dissolved oxygen.

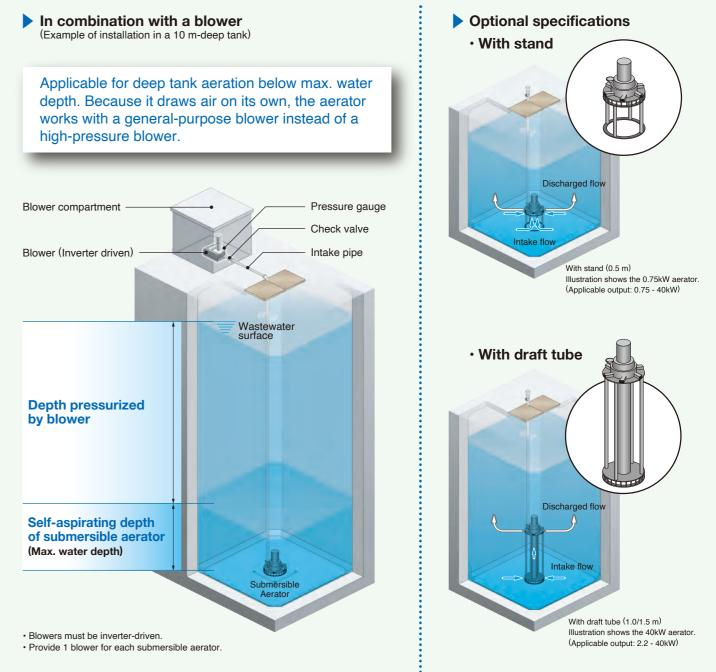


Agitation by convection

The rising bubbles enable efficient aeration and agitation.









05 | TSURUMI PUMP

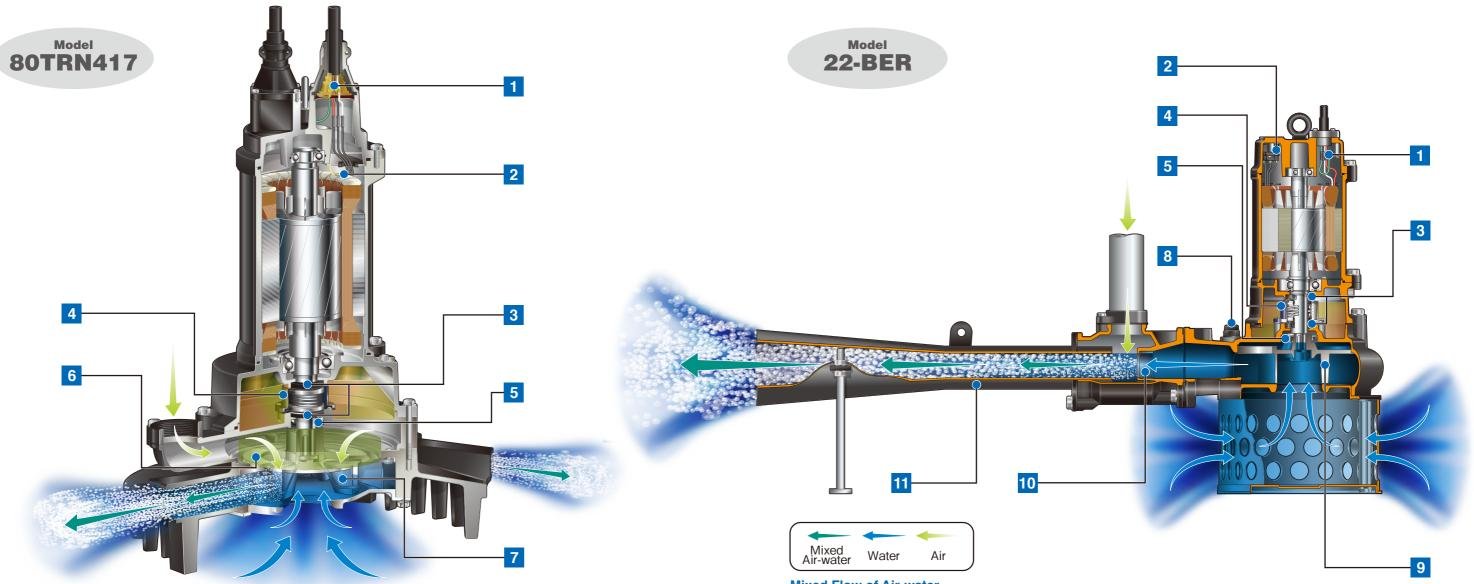


Submersible Self-aspirating Aerators: TRN series

The aspirated air, mixed with water viciously by mechanical forces inside the impeller and guide vane, transforms into tiny bubbles. Moreover, the mixed flow of air and water is evenly discharged in multiple directions along the circumference.

Submersible Self-aspirating Jet Aerators: BER & PLS (with Aeration Kit) series

With the jet injector mechanism, the aspirated air mixes with water and is ejected through the diffuser, simultaneously agitating and aerating the ponded water. The mixed air-water is ejected powerfully in one direction, which effectively agitates the water across a wide area.



Mixed Flow of Air-water

Tiny bubbles are discharged in multiple/one direction, whereby creating convective currents that agitate the water. As the bubbles rise, a large amount of oxygen dissolves in the water.

5 Oil Seal (excluding PLS)

Used as a "Dust Seal," it protects the mechanical seal from abrasive particles.

6 Air Seal Mechanism (TRN)

Protects the mechanical seals by flooding the air passage with an "air seal" that prevents water from contacting the mechanical seals during operation. This proprietary technology helps to prolong the service-life of the mechanical seals.

7 Special Semi-open Impeller & Suction Cover (TRN)

Generates a liquid flow that causes negative pressure to form on the backside of the impeller vanes and draw in air from above the water's surface. Both the impeller and suction cover are highly wear-resistant 410 stainless steel casting.

8 Air Release Valve (BER)

Fitted on the pump casing to prevent the air lock. When air flows through the valve, the ball stays at the bottom, but when the pumped water starts to flow, the ball closes the outlet because of its buoyancy.

9 Semi-open Channel Impeller (BER)

Vortex Impeller (PLS) Minimizes the possibility of trouble due to clogging by solid matters.

10 Nozzle Ring (BER)

Nozzle Flange (PLS) Channels the water discharged from the pump into a jet, as part of the jet injector mechanism.

11 Diffuser (BER & PLS)

Creates a mixed flow of air and water by injecting the aspirated air into the water.

1 Anti-wicking Cable Entry

Prevents water incursion due to capillary action should the cable sheath be damaged or the end of cable submerged. Also prevents moist air from infiltrating the motor housing and condensation from forming inside the housing due to temperature differences between the housing and outside air.

2 Motor Protector

Miniature Thermal Protector

Single-phase: Detects excess heat, therefore, protecting the pump against overheating and dry-running.

Three-phase:

React to excessive heat caused by dry-running. The bimetal strip opens to cause the control panel to shut the power supply.

Circle Thermal Protector

Directly cuts the motor circuit if excessive heat builds up or overcurrent occurs in the motor.

3 Dual Inside Mechanical Seals with Silicon Carbide Face

Isolated in the oil chamber where a clean, non-corrosive and abrasion-free lubricating environment is maintained. Compared with the water-cooled outside mechanical seal, it reduces the risk of failure caused by dry-heating and adher-ing matter. The silicon carbide provides 5 times higher corrosion, wear and heat resistance than the tungsten carbide. Rubber parts are made of NBR or FPM (FKM) which provides higher resistance to heat and chemicals.

4 Oil Lifter

Provides lubrication and cooling of the seal faces down to 1/3 of normal oil level, thus maintaining a stable shaft sealing effect and prolonging seal life longer. The Oil Lifter is Tsurumi original design.

TRN – Submersible Self-aspirating Aerators –

Submersible aerators that generate tiny bubbles to produce a high amount of dissolved oxygen and enable efficient aeration and agitation

The TRN-series is a submersible self-aspirating aerator designed for aeration and mixing of wastewater. The liquid flow generated by Tsurumi's special semi-open impeller causes negative pressure to form on the backside of the impeller vanes and draw in air from above the water's surface. The aspirated air, mixed with water viciously by mechanical forces inside the impeller and guide vane, transforms into tiny bubbles. Moreover, the mixed flow of air and water is evenly discharged in multiple directions along the circumference. The compounded action of the air lift and convective currents that are generated in the process makes aeration and agitation very efficient and increases the amount of oxygen dissolved in the water.





80TRN417



Model	Air-inlet Bore	Motor Output	Phase	Starting Method	Solids Passage	Max. *2 Water Depth	No. of Outlets	Dimensions L x H	Dry _{*³} Weight	Cable Length
	mm	kW			mm	m		mm	kg	m
32TRN2.75	32	0.75		D. O. L.	10	3.5	6	420 x 473	55	6
32TRN21.5	32	1.5]	D. O. L.	12	3.5	6	420 x 473	55	6
50TRN42.2	50	2.2		D. O. L.	12	3.6	6	700 x 689	140	6
50TRN43.7	50	3.7]	D. O. L.	12	4	6	700 x 694	150	6
50TRN45.5	50	5.5	Three	D. O. L.*1	15	4	6	700 x 835	150	8
80TRN47.5	80	7.5		D. O. L.*1	15	4.5	6	700 x 868	175	8
80TRN412	80	12]	Star-Delta	15	6	6	700 x 898	192	8
80TRN417	80	17]	Star-Delta	15	6	6	700 x 958	213	8
100TRN424	100	24]	Star-Delta	22	6	8	1000 x 1225	435	10
150TRN440	150	40		Star-Delta	25	6	8	1050 x 1459	583	10

*1 Star-Delta available upon request

*2 Max. water depth is the load limit of the motor. The load placed on the motor increase the deeper the submersible aerator is installed, therefore if the aerator is operated below the max. water depth, the overload will trip the motor protection device and stop the aerator from running continuously

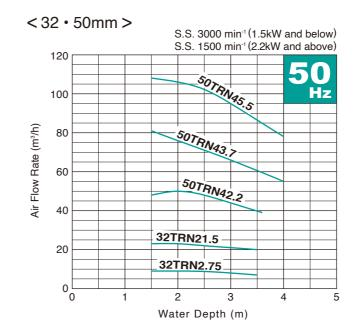
*3 Weights excluding cable

Accessory

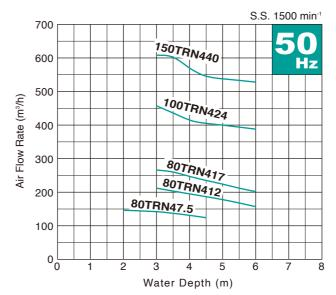
Silencer & Valve Set

Air Flow Rate - Water Depth Curves

The air flow rates are expressed at the standard condition, i.e. temperature of 20°C, 1 atm and may vary by up to approximately 5%.



< 80 - 150mm >



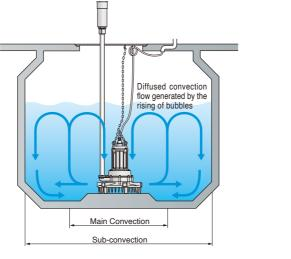
Convection Pattern & Recommended Tank Dimensions

Main Convection

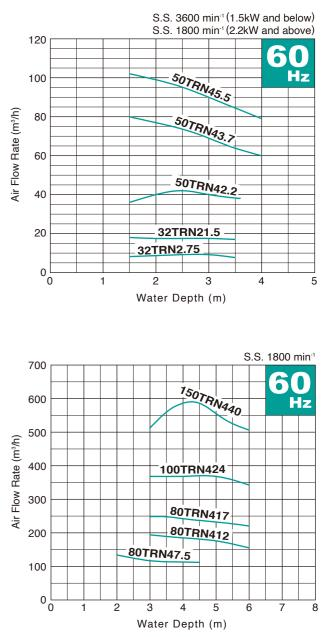
Convection made by rising bubbles. (The minimum distance that must be provided between each aerator)

Sub-convection

The maximum convection that can keep solids sus-pended to prevent sedi-mentation of solids.







	Motor	Max.	Main	Sub-convection			
Model	Output	Water Depth	Convection	Circular Tank	Square Tank		
	kŴ	m	Øm	Øm	m		
32TRN2.75	0.75	3.5	1.4	3.5	3		
32TRN21.5	1.5	3.5	1.8	4.5	4		
50TRN42.2	2.2	3.6	2.4	6	5.5		
50TRN43.7	3.7	4	3	7	6.5		
50TRN45.5	5.5	4	3.8	9	8		
80TRN47.5	7.5	4.5	4.4	10	9		
80TRN412	12	6	5.2	12	11		
80TRN417	17	6	5.6	13	11.5		
100TRN424	24	6	6.3	14.5	13		
150TRN440	0TRN440 40		7.3	17	15		

· Tank dimensions are given at max. water depth. Dimensions will vary according to equipment depth

· For good quality aeration and agitation, it is recommended to install a haunch on the bottom of the tank.

-Submersible Selfaspirating Jet Aerators-PLS with Aeration Kit

BER: Submersible jet aerators optimized for pre-aeration and prevention of bacterial spoilage PLS with Aeration Kit: Lightweight, compact resin-made submersible jet aerators for shallow water application

The BER-series and PLS with aeration kit series are a submersible self-aspirating jet aerators combined a submersible pump with a venturi-jet based diffuser. The liquid flow generated by the submerged pump causes negative pressure to form around the nozzle, whereby drawing in air from above the water's surface. With this jet injector mechanism, the aspirated air mixes with water and is ejected through the diffuser, simultaneously agitating and aerating the ponded water. The mixed air-water is ejected powerfully in one direction, which effectively agitates the water across a wide area. Because the PLS-series uses food-grade liquid paraffin for lubricating oil, this jet aerator is safe and fish-friendly if used for water circulation and aquarium, aquaculture/fish farms.



	Мо	del	Air-inlet Bore	Motor Output	Phase	Starting Method	Solids Passage	Max. *2 Water Depth		ons L x H m	Dry W k	/eight* ³ g	Cable Length
	Free Standing	Guide Rail Fitting	mm	kW			mm	50 / 60Hz m	Free Standing	Guide Rail Fitting	Free Standing	Guide Rail Fitting	m
	8-BER	TOS-8BER	25	0.75	Three	D. O. L.	20	4 / 3.5	674 x 464	674 x 514	28	23	6
	15-BER TOS-15BER		32	1.5	Three	D. O. L.	20	4	895 x 562	910 x 603	43	34	6
BER	22-BER	TOS-22BER	50	2.2	Three	D. O. L.	35	4.5	1158 x 705	1162 x 793	75	73	6
	37-BER	TOS-37BER	50	3.7	Three	D. O. L.	35	5	1163 x 779	1167 x 862	91	87	6
	55-BER	TOS-55BER	50	5.5	Three	D. O. L.	35	6	1415 x 942	1422 x 1006	142	126	8
PLS	50PLS2.15S	-	25	0.15	Single	Capacitor Run	38 (10) ^{*1}	1.2	390 x 316	-	7.6	-	5
with	50PLS2.4S	-	25	0.4	Single	Capacitor Run	24 (10)*1	1.2	396 x 321	-	8.5	-	5
Aeration Kit	50PLS2.75S	-	25	0.75	Single	Capacitor Run	24 (10)*1	1.2	396 x 321	-	10.4	-	5

*1 Figure in () shows the solids passage of the pump with a strainer

*² Max. water depth is the load limit of the motor. The load placed on the motor increase the deeper the submersible aerator is installed, therefore if the aerator is operated below the max. water depth, the overload will trip the motor protection device and stop the aerator from running continuously.

*3 Weights excluding cable

BER

Weights of guide rail fitting excluding duckfoot bend

Accessories (BER-series only)

Free Standing

- · Silencer & Valve Set
- Lifting Chain 5m (with Shackles) Diffuser Base

Diffuser

- Suction Casing
- Threaded Oval Flange

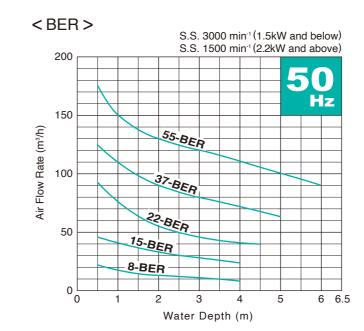
- Guide Rail Fitting Silencer & Valve Set
- Lifting Chain 5m (with Shackles) Threaded Oval Flange Diffuser

Suction Casing

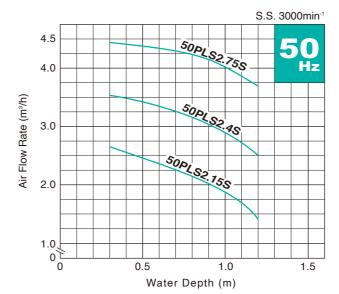
- Guide Support
- Guide Hook

Air Flow Rate - Water Depth Curves

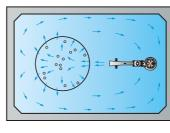
The air flow rates are expressed at the standard condition, i.e. temperature of 20°C, 1 atm and may vary by up to approximately 5%.



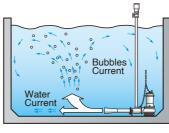
< PLS with Aeration Kit >



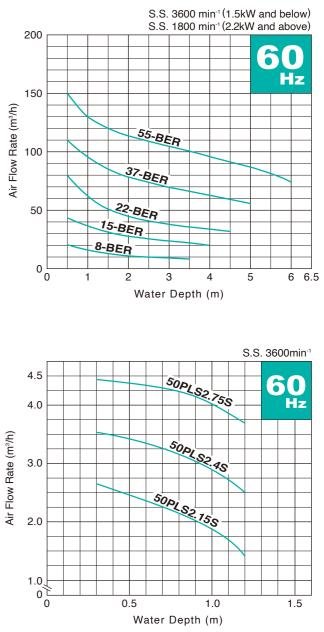
Convection Pattern & Recommended Tank Dimensions (BER-series)











	Motor	Max.	Max. Tank Dimensions 50/60Hz							
odel	Output	Water Depth 50/60Hz	Length	Width	Depth					
	kŴ	m	m	m	m					
BER	0.75	4/3.5	3	2	4/3.5					
BER	1.5	4	4	3.5	4					
BER	2.2	4.5	5	4.5	4.5					
BER	3.7	5	6	5	5					
BER	5.5	6	7	7	6					

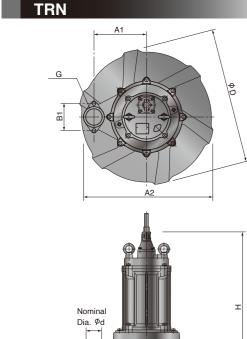
Specifications

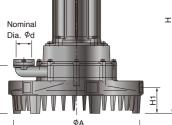
					TI	RN							BER	
		32TRN2.7	5 32TRN21.5	50TRN42.2 50TRN43	7 50TRN45.5	80TRN47.5	80TRN412	80TRN417	100TRN424	150TRN440	8-BER	15-BER	22-BER	37-BER
	Air-inlet Bore mm		32	50	1		80	1	100	150	25	32		50
	Air-inlet Connection			Threaded	Oval Flange	9			JIS 10kg/	cm ² Flange		Т	hreaded Oval Flan	ge
	Diffuser				-							Struct	ure Steel + Nylon (Coated
	Solids Passage mm	10		12		1	5		22	25	2	20		35
	Lucelle .				Special S	Semi-open			1				Channel	
₽	Impeller	Stainless	304 Steel Casting		41	0 Stainless	Steel Cast	ting					Gray Cast Iron	
PUMP	Suction Cover				10 Stainless	Steel Cast	ing						Gray Cast Iron	
	Middle Plate	_		410 Sta	nless Steel			410 Sta	inless Stee	l Casting				_
	Oil Seal		1		Nitrile Butac	liene Rubbe	er	1				Nit	rile Butadiene Rub	ber
	Air Passage & Guide Vane / Casing				Gray C	ast Iron							Gray Cast Iron	
	Shaft Seal			Dual Insi	le Mechanic	al Seals (wi	th Oil Lifter)					Dua	I Inside Mechanica
	Shan Sea				Silicon	Carbide								Silicon
	Туре			Continuous	duty Rated,	Dry-type In	duction Mo	otor					Contin	uous-duty Rated, I
	Output kW	0.75	1.5	2.2 3.7	5.5	7.5	12	17	24	40	0.75	1.5	2.2	3.7
	Phase		-1	1 1	Th	iree		1	1			1	Three	11
	Pole		2				4					2		4
	Speed (S.S.) 50/60Hz min-1	300	0/3600			1500	/1800				3000)/3600		1500/1800
	Insulation			1		F					F or E			F
Я	Starting Method		D.	0.L.	D.C).L.*3		Star	Delta			1	D.O.L.	
MOTOR	Motor Protector (built-in)			CTP	1			М	TP				CTP	
	ml Lubricant	1	400	5100		60	000		10000	16000	440	900	13	50
	Lubricant				Turbine Oil	(ISO VG32	2)					Tı	urbine Oil (ISO VG	32)
	Frame				Gray C	ast Iron							Gray Cast Iron	
	Shaft				420 Stair	less Steel							420 Stain	less Steel
	m			6			8		1	10			6	
	Power Cable		Р	VC			Chloropre	ene Rubber				Р	VC	
Max.	Water Depth *1 50/60Hz m	:	3.5	3.6	4.0	4.5		6	.0		4.0 / 3.5	4.0	4.5	5.0
No. o	f Outlets m			6 (Multip	e Directions))			8 (Multiple	Directions)				1 (One D
	Free Standing kg		55	140	150	175	192	213	435	583	28	43	75	91
Dry W	/eight * ² Guide Rail Fitting kg			· ·	-	<u> </u>					23	34	73	87
*1 Max	water depth is the load limit o	f the motor	The lead pla	and on the motor increa	so the deepe	r tha cubmar	sible porator	ic installed	thoroforo if t	ho		1	1	

*¹ Max. water depth is the load limit of the motor. The load placed on the motor increase the deeper the submersible aerator is installed, therefore if the aerator is operated below the max. water depth, the overload will trip the motor protection device and stop the aerator from running continuously.
 *² All weights excluding cable
 *³ Star-Delta available upon request
 *⁴ Figure in () shows the solids passage of the pump with a strainer.

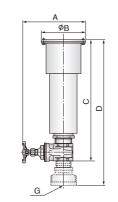
		PLS	with Aeratic	on Kit								
	55-BER	50PLS2.15S	50PLS2.4S	50PLS2.75S								
			25									
			Threaded Flange									
		З	04 Stainless Stee	I								
		38 (10)*4	24 (10)*4	24 (10)*4								
			Vortex									
		Glass-fiver	Reinforced Resin	(PPO-GF)								
			_									
_	_											
		Glass-fiver	Glass-fiver Reinforced Resin (ABS-GF)									
anica	al Seals (with Oil L	ifter)										
con	Carbide											
ted,	Dry-type Induction	Motor										
	5.5	0.15	0.4	0.75								
			Single									
			2									
D			3000/3600									
			E									
			Capacitor Run									
		M	TP	CTP								
	4300	150	24	10								
		Liqu	id Paraffin (ISO V	G32)								
		3	304 Stainless Stee	1								
		304 Stainless Steel										
	8		5									
	Chloroprene Rubber		PVC									
	6.0		1.2									
ne D	Direction)											
	142	7.6	8.5	10.4								
	126											

Dimensions





< Silencer & Valve Set >



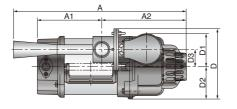
					Unit: mm
Pipe Bore	A	В	С	D	G
Ø 32	180	116	275	-	Rc 1-1/4
Ø 50	230	154	370	-	Rc 2
Ø 80	245	180	-	585	Rc 3
Ø 100	345	256	-	760	Rc 4
Ø 150	448	370	-	930	Rc 6

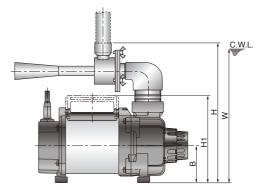
C.W.L.: Continuous Running Water Level

Material of Silencer : PVC (24kW and below) Rolled Steel (40kW only)

	4	ΨA	-							Unit: mm
Model	d	G	А	A1	A2	В	B1	D	H	H1
32TRN2.75	32	Rp 1-1/4	371	184	420	146	90	400	473	81
32TRN21.5	32	Rp 1-1/4	371	184	420	146	90	400	473	81
50TRN42.2	50	Rp 2	660	271	-	226	140	700	689	123
50TRN43.7	50	Rp 2	660	271	-	226	140	700	694	123
50TRN45.5	50	Rp 2	660	271	-	226	140	700	835	123
80TRN47.5	80	Rp 3	660	271	-	226	140	700	868	133
80TRN412	80	Rp 3	660	271	-	226	140	700	898	133
80TRN417	80	Rp 3	660	271	_	226	140	700	958	133
100TRN424	100	Rp 4	980	385	-	417	_	1000	1225	272
150TRN440	150	Rp 6	980	410	1050	452	-	1000	1459	269

PLS with Aeration Kit

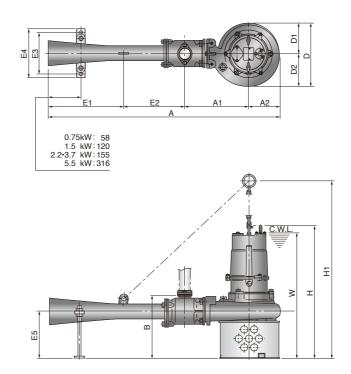




											Unit: mm
Model	A	A1	A2	В	D	D1	D2	D3	W	H	H1
50PLS2.15S	390	152	188	85	146	64	71	28	310	316	185
50PLS2.4S	396	148	194	85	161	76	74	40	310	321	200
50PLS2.75S	396	168	194	85	161	76	74	40	310	321	201

BER

< Free Standing >



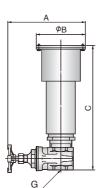
Free Standing

Model	A	A1	A2	В	D	D1	D2	W	Н	H1	E1	E2	E3	E4	E5
8-BER	674	200	97	195	194	97	97	435	464	595	208	169	150	180	150
15-BER	895	244	114	225	222	111	111	490	562	-	270	267	150	180	159
22-BER	1158	317	154	312	316	150	166	640	679	1094	380	307	220	260	232
37-BER	1163	317	159	317	325	150	175	710	753	1145	380	307	220	260	237
55-BER	1415	360	194	341	391	188	203	820	942	1169	460	401	220	260	256

Guide Rail Fitting

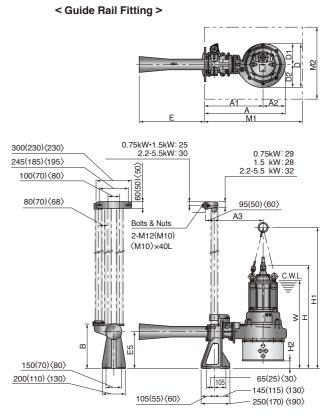
	•															
Model	Α	A1	A2	A3	В	D	D1	D2	W	Н	H1	H2	M1	M2	E	E5
TOS-8BER	385	288	97	238	238	194	97	97	485	514	645	50	550	350	289	200
TOS-15BER	467	353	114	293	250	222	111	111	530	603	-	41	650	450	443	200
TOS-22BER	616	462	154	367	385	316	150	166	730	767	973	88	700	450	546	320
TOS-37BER	621	462	159	367	385	325	150	175	795	836	1048	83	700	450	546	320
TOS-55BER	711	517	194	422	385	391	188	203	885	1006	1368	65	750	500	711	320
TU3-JJBEN	/ 11	517	194	422	365	391	100	203	005	1000	1300	05	750	500	711	020

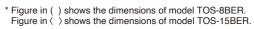
< Silencer & Valve Set >



Pipe Bore	A	
Ø 25	147	
Ø 32	180	
Ø 50	230	
Matarial of Silanaar : DV		

Material of Silencer : PVC





	mm

Unit: mm

			Unit: mm	
	В	С	G	
	91	150	Rc 1	
	116	208	Rc 1-1/4	
	154	285	Rc 2	

Pumps and Wastewater Treatment Equipment



B/BZ



С



PLS

PU/PN/PSF/TM/OM



SFQ



MRL

Submersible Sewage Pumps / Channel Impeller

- Tsurumi basic sewage pumps, wide range lineup
- Wide solids passage of over 3 inches (76.2 mm) in diameter [BZ]
- Available in guide rail fitting system

Discharge Bore: 50 - 350 mm Motor Output: 0.4 - 75 kW Total Head: 4.4 - 70 m Max. Capacity: 18 m3/min



Submersible Cutter Pumps / Cutter Impeller

- Incorporated cutting mechanism
- Impeller and suction cover of the "CR" type made of high-chromium cast iron · Available in guide rail fitting system

Discharge Bore: 50 - 200 mm Motor Output: 0.75 - 37 kW Total Head: 11.4 - 70 m Max. Capacity: 7.1 m3/min



Submersible Resin Made Pumps

•"VANCS"; corrosion-resistant pumps made of special resin

· Fish friendly lubricating oil suitable for water feature, fish farm • Wide variation; large solids type, high head type, horizontal type Available in seawater pumps made of titanium & special resin [TM]

Available in automatic model and guide rail fitting system

Discharge Bore: 32 - 80 mm Motor Output: 0.15 - 3.7 kW Total Head: 3.8 - 34 m Max. Capacity: 0.95 m3/min



MDQ / MDC



· 3-lobe spur rotor designed for corrosion resistance, heat resistance and durability · Low noise, low vibration, ease of maintenance and high efficiency · Available in air-cooled type or water-cooled type, optional helical rotor

 Screening wastewater · Available in front screen type or rear screen type · Major parts made of stainless steel

Max. Capacity: 223 m3/h

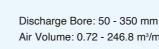
KE/KS/KM/KW



FSP



- systems [MDQ / MDC]
 - Utilize both gravity filtration and compression dehydration systems [JD] · Major parts made of stainless steel



Bar Screens

Bar Spacing: 1 - 50 mm Motor Output: 0.09 · 0.1 kW









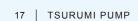












- - Motor Output: 0.25 4 kW Flow Rate: 1.32 - 19 m3/min

· Corrosion-resistant pumps made of 316 stainless steel casting · Suitable for acidic, chemical fluids of low pH value

Submersible Stainless Steel Casting Pumps

· Available in guide rail fitting system

Discharge Bore: 50 · 80 mm Motor Output: 0.4 - 11 kW Total Head: 11.1 - 44 m Max. Capacity: 2.08 m3/min



Submersible Mixers

- · Generate powerful jet of water using a propeller
- · Low water level type designed to operate in water as shallow as 500 mm [MRL]
- · Available in wide variations, including cast iron or stainless steel casting construction













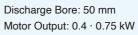






Floating Scum Skimmers

- · Collection of floating scum in the wastewater treatment · Water, air and scum are drawn simultaneously by jet-injector mechanism · Keep suction mouth relative position with the water surface





 Discharge supernatant liquid in SBR · Consists of submersible pump, sludge sensor, and float · Sludge sensor prevents inflow of sludge or sediment and helps discharge supernatant liquid



Multi-disc Dehydrators

- · Wide product lineup; treating capacity in a range of 3 to 216 kgDS/h • Utilize both gravity filtration and screw displacement compression
- Treating Capacity: 3 216 kgDS/h Total Motor Output: 0.6 - 3.15 kW

Rotary Air Blowers

Air Volume: 0.72 - 246.8 m3/min









We reserve the right to change the specifications and designs without prior notice. The OO series and model OO are indicated with our series/model codes in this catalog.

TSURUMI MANUFACTURING CO., LTD.

Your Dealer